

NORTH CENTRAL TEXAS
TRAUMA REGIONAL ADVISORY COUNCIL

General Membership Meeting

8 September 2015



- Thanks! Dr. Fine & Cook Children's for CE
- Today's Agenda Highlights
 - Final Member Voting on Elections & By-Laws
 - Strat Planning & Budgeting Session
 - Handouts: Financials
- Pager/cell phone/radio courtesies please
- Placement of microphones
- Reminder: meeting is being recorded
- WebEx for full or audio-only access
 - All Remote Attendees Please Mute DON'T put us on HOLD!
- Restrooms, Water & Emergency Exits



Special "Labor Day" Recognition of Past & Outgoing Board Members



Recognizing:

Donna Glenn RECRD 2008-2009

REPC 2009-2012

Nick Sloan REPC 2012-2014

Lawan Smith Finance 2012

Trauma 2013-2014

David Orcutt Finance 2012-2013

Treasurer 2013-2015

Dr Raj Gandhi Chair 2011-2015



Chair's Report



Executive Director's Report



OnTRAC Now Monthly

September e-Newsletter

- Annual Needs Survey
- -Hotter 'n Hell event recap
- -HEART Safe Community update
- -Ebola contract deliverables
- News you can use (upcoming dates)

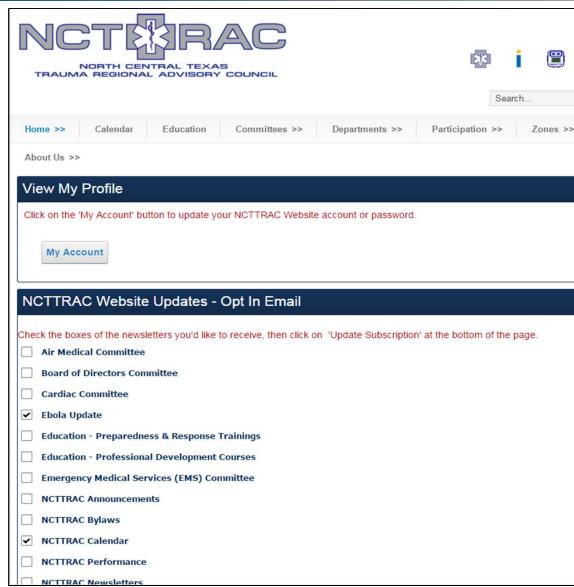


"Subscribe" to Your RAC Interest Areas

- 1. Website
- 2. Login
- 3. Home
- 4. My Profile
- 5. Your Picks



6. Subscribe Me





Final Call for Votes

Final Call for Remaining Ballots:

- Board Officer Elections
 - Vice Chair Jorie Klein (unopposed)
 - Treasurer Derrick Cuenca (unopposed)
 - Secretary (result pending validated ballots)
- By-Laws
 - The philosophies of NCTTRAC are:
 - 3.3.1 We prepare through research, education, injury <u>and illness</u> prevention, and emergency management.
 - 3.3.2 We support through protocol development, resources, communications, and advocacy.
 - 3.3.3 We respond to the needs of the regional emergency healthcare coalition and the State of Texas.



FY16 Strategic Planning & Budgeting Session

- Annual Member Needs Assessment Results
- Unrestricted Budget Activities
- FY16 Revenue Horizon
- Service Offerings to Diversify Revenue
- RAC Governance Structure
- Physician Involvement
- Data-Driven Focus Areas
- New Committees E.D. Ops & Perinatal



Financial Reports



NCTTRAC STATEMENT OF ACTIVITIES as of July 31, 2015

Hard copy of this information provided as a handout

	EMS/RAC	TOBACCO	ASPR/HPP YR 13*	ASPR/HPP YR 14**	EMS/COUNTY ASSISTANCE	UNRESTRICTED /DEVELOPMENT	TOTAL
Revenue						<u>, , , , , , , , , , , , , , , , , , , </u>	
State of TX - DSHS	\$242,529	\$296,438	\$3,125,508	\$207,109	\$304,749	\$0	\$4,176,333
Membership Dues	0	0	0	0	0	414,075	414,075
Interest on Investments	0	0			0	2,090	2,090
Service Line	0	0	0	0	0	0	0
Other	0	0	0	0	0	21,340	21,340
Sponsorships	0	0	0	0	0	4,700	4,700
Total Revenue	\$242,529	\$296,438	\$3,125,508	\$207,109	\$304,749	\$442,205	\$4,618,538
Expenditures							
Salaries	125,732	163,229	805,579	78,520	0	165,524	1,338,584
Fringe Benefits	41,294	37,917	207,755	28,152	0	31,142	346,260
Travel	0	0	24,931	1,475	0	21,839	48,245
Equipment	0	0	0	0	0	0	0
Supplies	0	0	173,239	1,367	0	0	174,607
Contractual	0	0	950,898	78	241,461	0	1,192,437
Other	51,641	40,365	750,251	38,025	0	125,043	1,005,324
Indirect	6,282	0	212,855	20,716	0	17,507	257,360
Unobligated	0	1,970	0	0		0	1,970
Total Expenditures	\$224,949	\$243,481	\$3,125,508	\$168,333	\$241,461	\$361,055	\$4,364,787
Revenues Over (Under) Expenditures	\$17,580	\$52,957	\$0	\$38,776	\$63,288	\$81,150	\$253,752
Beginning Unrestricted Net Assets	0	0	0	0	0	375,452	375,452
Ending Temp Restricted Net Assets	17,580	52,957	0	38,776	63,288	0	172,601
Ending Unrestricted Net Assets	0	0	0	0	0	456,602	456,602
Ending Net Assets	\$17,580	\$52,957	\$0	\$38,776	\$63,288	\$456,602	\$629,204

⁻ HPP YR 13 began July 1, 2014 and runs through June 30, 2015

⁻ HPP YR 14 began July 1, 2015 and runs through June 30, 2016



NCTTRAC BALANCE SHEET as of July 31, 2015

Hard copy of this information provided as a handout

	2015	2014
ASSETS		
Current Assets		
Cash	\$1,114,301	\$888,667
Other Current Assets		
Accounts Receivable - DSHS	230,722	316,621
Accounts Receivable - Membership	492,505	456,656
Certificates of Deposit	118,256	116,248
Total Other Current Assets	1,955,784	1,778,192
Other Assets		
Security Deposits & Unapplied Cash	9,297	33,191
Prepaid Expense		
Inventory Held for Distribution	3,447,114	3,250,300
Fixed Assets (net of depreciation)	1,828,615	1,990,751
TOTAL ASSETS	\$7,240,810	\$7,052,434
LIABILITIES & EQUITY		
LIABILITIES		
Current Liabilities		
Accounts Payable	\$353,042	\$650,165
Other Current Liabilities		
ASPR Interest Payable to State	672	487
Payroll Liabilities	119,214	91,955
Deferred Revenue - Dues	514,655	486,878
Total Other Current Liabilities	634,541	579,320
Total Liabilities	987,583	1,229,485
EQUITY		
Unrestricted Net Assets	456,602	395,925
Temporarily Restricted Net Assets	520,896	185,973
Temporarily Restricted Net Assets - Inventory	3,447,114	3,250,300
Temporarily Restricted - Fixed Assets	1,828,615	1,990,751
TOTAL LIABILITIES & EQUITY	<u>\$7,240,810</u>	\$7,052,434



Finance Committee (2014)

Chair, Derrick Cuenca CEO, Lake Granbury MC

Core Representation: Committee Chair, RAC Vice Chair & Treasurer, Hospital & EMS System & Peer-Group Appointees

- NCTTRAC Vice Chair
- JPS Hospital District
- Parkland HHS
- Baylor HCS
- HCA
- Methodist HS
- Texas Health Resources
- At-Large Hospital

- NCTTRAC Treasurer
- Dallas Co. EMS
- Tarrant Co. EMS
- Collin Co. EMS
- Denton Co. EMS
- At-Large Urban EMS
- At-Large Rural EMS
- Air Medical EMS



Emergency Healthcare Systems (EHS) Reports



EHS Committee Reports

- Air Medical Committee
- Cardiac Committee
- EMS Committee
- Pediatric Committee
- Physician's Advisory Group
- Professional Development
 Committee



Pediatric Committee Report

- Airway
 - Cuffed Tubes
- Pediatric Presentations
- Guidelines
 - Inter-Facility Transfers
 - Snake Bite
- Speakers
 - North Texas Trauma Support Systems
- Lunch and Learn
 - Pediatric Stroke



EHS Committee Reports

- Air Medical Committee
- Cardiac Committee
- EMS Committee
- Pediatric Committee
- Physician's Advisory Group
- Professional Development Committee



EHS Cmte Reports, cont'd

- Public Education / Injury Prevention
 Committee
- Regional Emergency Preparedness Committee (slides follow)
- Stroke Committee
- System Performance Improvement (SPI) Committee
- Trauma Committee



EHS Zone Reports

Board of Directors Zone Rep – Martha Headrick

- Zone 1 Debra Thompson / Grayson CC
- Zone 2 Lisa Ponce / Air-Evac Lifeteam and
 - Chris Muscle / Argyle Fire District
- Zone 3 Kowa Crow / Possum Kingdom EMS
- Zone 4 Thomas Pritchett / Kerens VFD
- Zone 5 Margo Shoemaker / Centennial MC
- Zone 6 Martha Headrick / Air-Evac Lifeteam
- Zone 7 Bobby Sewell / Bedford FDs
- Zone 8 Chris Weinzapfel / Rowlett FD/TLS

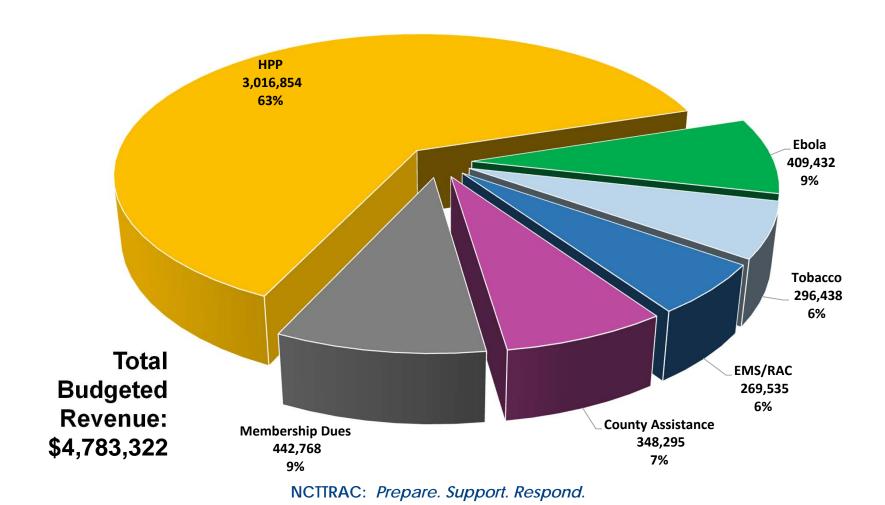


Hospital Preparedness Program & Emergency Healthcare Systems Reports



HPP Financial Report

NCTTRAC Budgeted Funding Sources FY2015-2016





HPP YR14 Contracts

- Current HPP contract expires 6/30/17; expect state RFP for contract renewal in early 2017
- Total HPP funding remained level: \$3,016,854
 - EMTF funding decreased \$57,089 to \$127,911 (prior year funding was supplemented by state carryforward funds)
- Added Ebola Preparedness and Response Program contract
 - Develop integrated, regional concept of operations (ConOps) for Ebola patient movement
 - \$818,863 in YRs 1 2
 - \$350,941 in YRs 3 5



HPP and Ebola Contract Values

HPP and Ebola FY16 HPP Funding (07/15 – 06/16)

Category	HPP	Ebola	
Personnel	\$872,862	\$127,250	
Fringe	\$253,130	\$36,903	
Travel	\$29,648	-0-	
Equipment	-0-	-0-	
Supplies	\$157,500	\$25,000	
Contractual	\$717,792	\$70,000	
Other	\$778,661	\$119,206	
Indirect	\$207,261	\$31,073	
Total	\$3,016,854	\$409,432	

Note: EMTF YR14 funding \$127,911



Ebola Preparedness & Response Program (EPRP)

- Regional Concept of Operations for:
 - Known Ebola patient transfer process integrated into public health, 9-1-1, and hospital protocols
 - Integrate same processes practiced in TSA-E last fall, including public health interface
 - Include behavioral health support for health care workers
- Support PPE and training in pre-hospital and hospital environments
- Exercise patient movement



Ebola Preparedness & Response Program (EPRP)

- FY16 focus on development of Regional Ebola Transfer Ambulance (RETA) concept
 - AMR
 - Acadian
 - MedStar
- FY17 focus on expansion of training and exercising as needed to other acute care agencies



Ebola Preparedness & Response Program (EPRP)

Bottom line:

- 9-1-1 call centers uniform PSAP pre-screening
- EMS agencies continue standard practices, taking sick patients to hospitals per regional trauma system plan
- All hospitals are considered front line
- Hospitals must accept patients, isolate, test, and treat
 12 24 hours, until need to transfer to Assessment
 Hospital or Ebola Treatment Center is determined
- Texas ETCs at UTMB-Galveston and Houston's Texas Children's Hospital



PPE and IsoPods

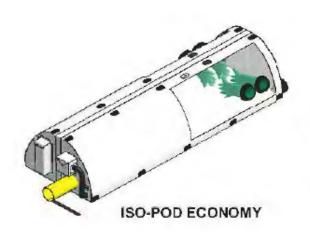
- Procured PPE for Ebola Transport Ambulances / crews and one EMS agency per county
 - Agency to be identified by County Judge / Emergency Management
 - Includes suits, PAPRs, spare filters and batteries
 - IsoPods
- Hospital PPE
 - Two kits of 350 suits and 10 PAPRs
 - Seven days operation at 50 suits per day
- IsoPods for all Trauma hospitals

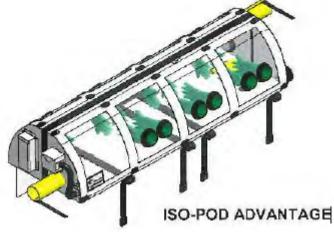


PPE and IsoPods



Chem / Bio IsoPod for Trauma Centers





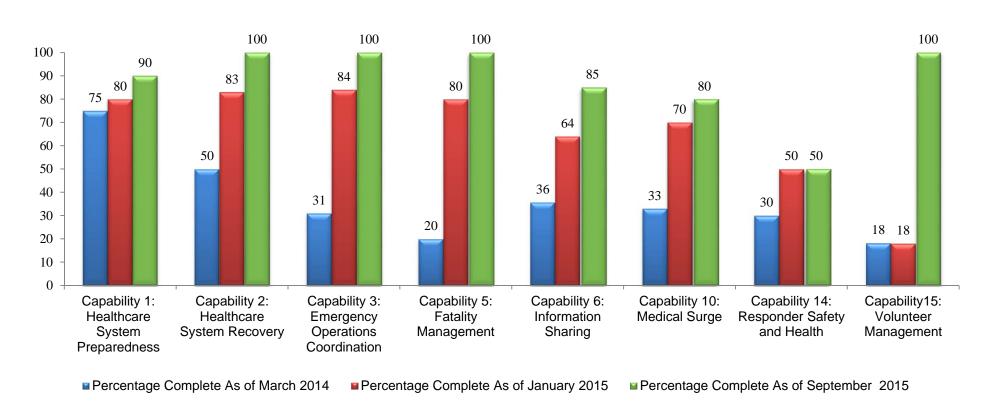


⁹ Ebola Virus Disease PPE Kit with PAPR & Clear Hood



BP 3 HPP Capabilities End of Year Progress Report

HPP Capability Measures Percentage Completion Status September 2015





Upcoming Healthcare Coalition Training

- Disaster Management for Electrical Power Systems
 - September 16-17, 2015 8:00 A.M. 5:00 P.M.
- Crisis Applications Introduction Training
 - September 22, 2015 9:00 A.M. 1:00 P.M.
- Jurisdictional Threat and Hazard Identification and Risk Assessments (CEUs)
 - February 17-18, 2016 8:00 A.M. 5:00 P.M.
- Operational Level Response to HazMat / WMD Incidents (CEUs)
 - April 19-21, 2016 8:00 A.M. 5:00 P.M.
- Medical Management of CBRNE Events
 - June 16-17, 2016 8:00 A.M. 5:00 P.M.



Emergency Medical Task Force (EMTF) Activity



State Activation:

Tornado - Van, TX - 05/10/15

- 14-hour deployment
- 1 AMBUS, 1 Ambulance Strike Team, and 2 SUV support vehicles
- 19 personnel / 6 agencies

Tornado – Bridgeport/Decatur – 05/19/15

- 4-hour deployment
- 1 AMBUS, 1 Ambulance Strike Team, and 2 M-IST personnel
- 21 personnel / 1 agency (MedStar)









Hotter 'N Hell Hundred 2015

Overview of Operations

- EMTF-2 deployed a Mobile Medical Unit to Burkburnett, TX.
- NCTTRAC supported; HCA facilitated the event
- 24 member personnel group
 - 2 MD's, 2 PA's, 10 RN's, 1 Pharm Tech, 5 Medics, 4 Logisticians







Hotter 'N Hell Hundred 2015





AMBUS Hosting RFP

RFP Issued on July 2nd 2015

- 4 Proposals received and evaluated
- Recommendation made to Board of Directors on August 25th 2015
- Notification of Award extended to Flower Mound Fire Department on September 1st 2015





EMTF Training & Exercise Budget

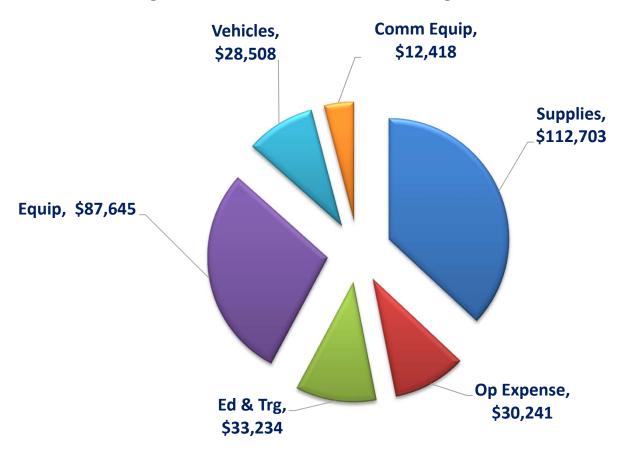
 REPC and BoD recommended reallocation of \$85,000 from the hospital sustainment budget of \$372,000, to be applied to the EMTF-2 training and exercise budget.

Training & Exercise Opportunities	Estimated Cost
Hotter N' Hell Hundred	\$23,902
Advanced Logistics Course (x2)	\$4,000
Spring Development Event	\$30,000
Spring AMBUS AST Event	\$6,805
BATAAN Leader Dev. Exercise (4 people)	\$6,000
AMBUS Driving Course	\$8,000
EMS Conference	\$5,880
ASTL/TFL TEEX Course	\$11,750
TOTAL Training and Exercise Fund Required:	\$96,337
TOTAL – Current EMTF Budget :	(\$11,384)
TOTAL – Sustainment Budget Reallocation Requested:	\$85,000



FY 15 EMS County Assistance "Pass-through" Funds

TSA-E Allotment	\$304,749	Total Agencies Eligible	56
Amount Paid to Agencies	\$304,749	Total Agencies Paid	56





Emergency Healthcare Systems Support (EHSS)

- The Emergency Medical Operations Center (EMOC) name has been changed to Emergency Medical Coordination Center (EMCC).
 - Name change better depicts true mission of regional support for healthcare coalition and EMTF events.









Crisis Applications

E*TRACS:

- Command Center
 - 15 regional incidents
- Patient Tracking
 - 16 regional events, totaling
 400+ patients tracked
- Hospital Hub
 - 26 hospital & 33 EMS live







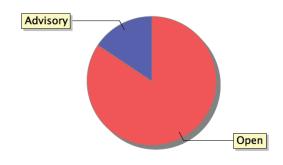


Crisis Applications

EMResource:

- Open/Closed/Advisory Status Reporting
 - Now available on NCTTRAC website
- Steven Springer, Plaza Medical:

"Earlier in the year when my volume was down, I was able to show to my leadership team that it was due to us being on Resource Alert. I assured them that when we decrease the amount of time we are on alert, our EMS volume will increase. We have since used this in the hospital to form throughput teams and assist getting patients out of the ED to the floor. This allows for more beds to be utilized in a timely manner and to keep EMS coming in. We have decreased all our times in the ED since we have had this data."



Open Closed Advisory	NEDOCS
Open	100 - Busy
Open	
Open	45 - Normal
Open	93 - Busy
Advisory	296 - Disaster



Crisis Applications

EMResource:

1000 new Texas Department of Aging & Disability Services (DADS) facilities are now in EMResource. These facilities include:

- Assisted Living Facilities and Nursing Home
- Intermediate Care Facilities for Individuals with Intellectual Disabilities (ICF/IID)

Assisted Living Facility	Status	Licensed Beds	Female (semi)	Male (semi)	Private	SNF Female (semi)	SNF Male (semi)	SNF Private	Secured Female (semi)
24 HOURS HOME CARE INC-101771	-								-
3 ANGELS CAREGIVERS-102051									
402 DUNCAN PERRY-000860	-			-					-
A CARING HOME WITH FRIENDS-105835									
A HOUSE OF HOPE-103200				-					-
A JOYFUL JOURNEY ASSISTED LVG LLC-103403	-			-		-			-
A-VICTORIAN'S PLACE-104033	-			-					
ABBA CARE ASSISTED LVG-A-101493	-	-		-	-	-			-



Response Communications

Mobile Emergency Response Communications (MERC)

- Trailers (x 2)
- RFP Planned for Mid-September
- Notification of award late November



EMTF Radio Assets

 Portable MSAT units, were assigned to Ambulance Strike Team Leaders to speed deployment





2015 Needs Assessment Overview

Survey start: 6/24/2015
 Survey end: 7/15/2015

423 Recipients:

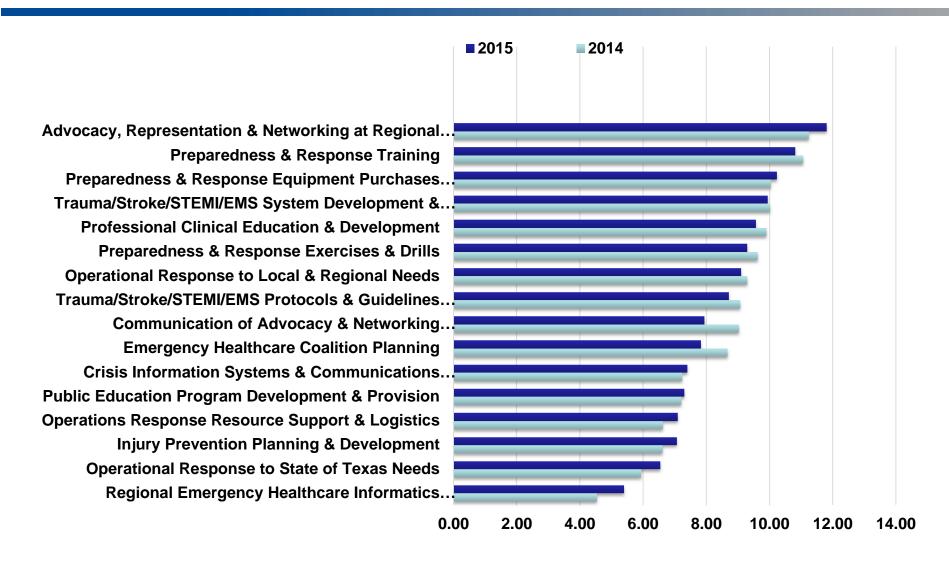
- Member signatories
- Designated voting representatives
- Physicians

114 Respondents:

- 53 Hospitals
- 53 Pre-hospital
- 8 Other



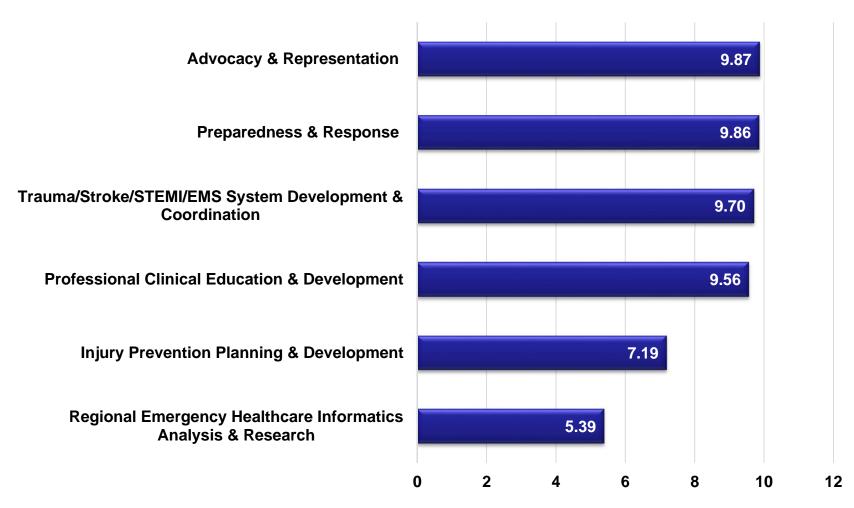
2015 Needs Assessment Yearly Trends





2015 Needs Assessment Overview

Functional Areas





2015 Needs Assessment Overview

- NCTTRAC is developing a follow-up supplemental survey to the General Membership to address:
 - Data registry
 - Professional Development
 - Training and Exercises
 - Service areas
 - General Membership meeting format



Professional Development

- NCTTRAC Education Portal
- Mobile Integrated Healthcare and Community Paramedicine (MIH-CP) Symposium

 Trauma Care After Resuscitation Course (TCAR)

 Trauma Registrar Specific ICD-10 Course



North Central Texas Trauma Regional Advisory Council



Professional Development

Courses in progress:

- ICD-10 Course for EMS
- SLAM Airway 2-Day Course (Adult/Pediatric)
- Trauma Nursing Core Course (TNCC) progressing toward TNCC Course Director

Courses for the coming year:

- Pediatric Advanced Life Support (PALS)
- Prehospital Trauma Life Support (PHTLS)
- Bleeding Control for the Injured (B-Con)
- Trauma Care After Resuscitation (TCAR)
- Lunch and Learns (Quarterly)



Registries Updates

State Registry

- Testing: NEMSIS v3.3.4
- Testing: NTDB

Regional Registry

- Working: GWTG Stroke Import File
- Testing: GWTG ACTION Import File
- ICD-9 & ICD-10
 - State and Regional have capability of uploading.



Available Reports for **EMS Agencies**

- Acute Suspected Stroke Primary Impression vs.
 Specialty Center Activation
- Arrive Patient To Dest. Trauma, Stroke, Cardiac
- Avg. Arrive Time Patient To Dest. Stroke & Trauma
- Avg. Response Time By Age Range Trauma
- Avg. Run Mileage
- Avg. Scene Time By Age Range Trauma
- EKGs Obtained & Transmitted



Available Reports for EMS Agencies (cont'd.)

- NIH Completed on Suspected Stroke
- Scene Time to Destination Stroke & Trauma
- Scene to EKG in < 10 Minutes By County
- Scene Time in Minutes Stroke & Trauma
- Scene Time Summary
- STEMI Probable Mileage to Destination
- Top 5 MOI Response Times



Available Reports for **HOSPITALS**

- 90th Percentile Door to Needle (tPA)
- Assault By Age Range
- Assault By Home Zip
- Avg. Hours in ED By Calculated ISS
- E-Codes By Diagnoses
- MOI By Trauma Type
- MOI By Survival



Available Reports for HOSPITALS (cont'd.)

- MOI by Zip
- MOI By ISS Range
- Mortalities By ISS Range
- Stroke Incidents
- Top Primary Causes of Injury Hierarchy
- Trauma Level Resource Utilization
- Trauma Statistics By Trauma Activation



Important "Data" Dates

- September 9, 2015
 - 'How to Submit Data in ICD-10 format' webinar
- October 1, 2015
 - Mandatory ICD-10 coding becomes effective
- December 31, 2016
 - Last day to accept legacy data



General Public Comment

- Next Board of Directors Meeting 10:30 AM, Tuesday, October 13th, 2015 at the NCTTRAC Offices, 600 Six Flags Drive, Arlington
- Next General Membership Meeting 1:30 PM, Tuesday, March 8th, 2016 at the North Central Texas Council of Governments (NCTCOG), Transportation Council Room, 616 Six Flags Drive, Arlington
- Call to Adjourn